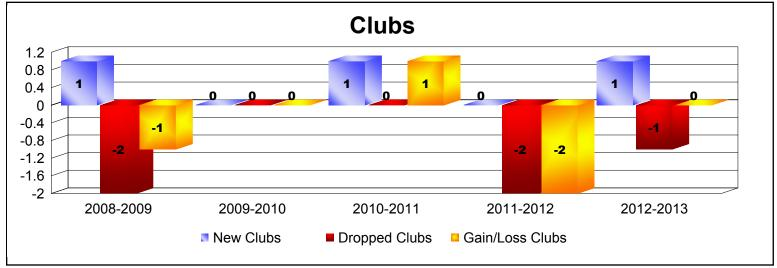
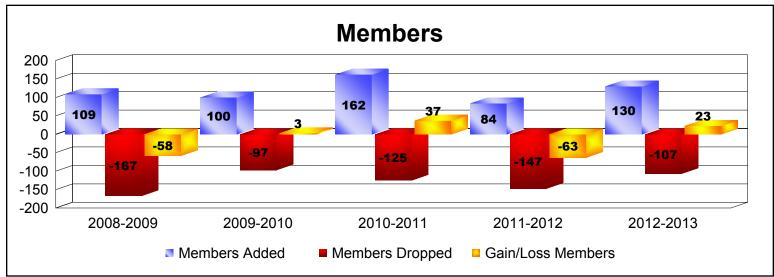
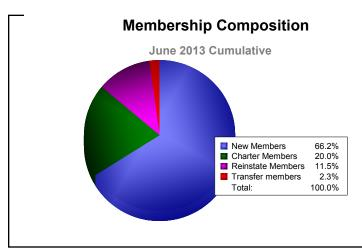
District T 1

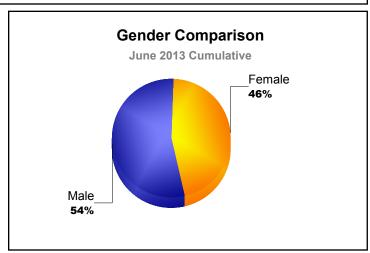
As of June 2013 Cumulative

Year	New Clubs	Dropped Clubs	Gain/ Loss Clubs	New Members	Charter Members	Reinstate Members	Transfer Members	Total Member Added	Total Members Dropped	Gain/ Loss Members
2008-2009	1	-2	-1	66	20	21	2	109	-167	-58
2009-2010	0	0	0	91	0	7	2	100	-97	3
2010-2011	1	0	1	103	26	31	2	162	-125	37
2011-2012	0	-2	-2	65	0	15	4	84	-147	-63
2012-2013	1	-1	0	86	26	15	3	130	-107	23
Average	1	-1	0	82	14	18	3	117	-129	-12









MBR0065 Page 1 of 1 9/12/2013 11:22:01AM